Consumer Confidence Survey January 2022 (61st Wave)

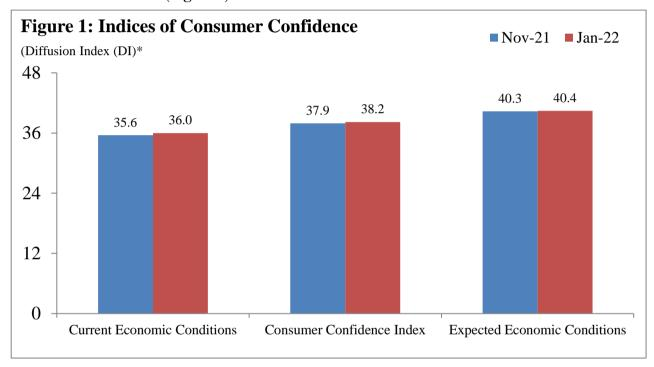
Consumer Confidence Survey (CCS) is a stratified random telephone survey of households across Pakistan. Launched in January 2012 and having a two-monthly frequency. This survey is conducted by the Institute of Business Administration (IBA) Karachi and the State Bank of Pakistan (SBP). The current wave of the survey was conducted during 1st – 8th January 2022; and 1,571 households were surveyed.

Disclaimer: The results of these surveys are disseminated for general information only. These are opinions of households and may not be considered either as SBP views or as endorsement by SBP.

Overview

The main results of January 2022 survey are summarized below:

- a) Overall Consumer Confidence Index (CCI) slightly increased by 0.7% in January 2022;
- b) Increase in CCI was contributed both by an increase in the Expected Economic Conditions (by 1.2%) and Current Economic Conditions (by 0.2%) (see **Table 1**);
- c) Consumers' Inflation Expectations increased by 1.2% in January 2022 as compared with November 2021 (**Figure 5**).



^{*}Where DI ranges from 0 to 100; interpretation of which is as follows:

DI > 50 indicates that Positive views are more than Negative views;

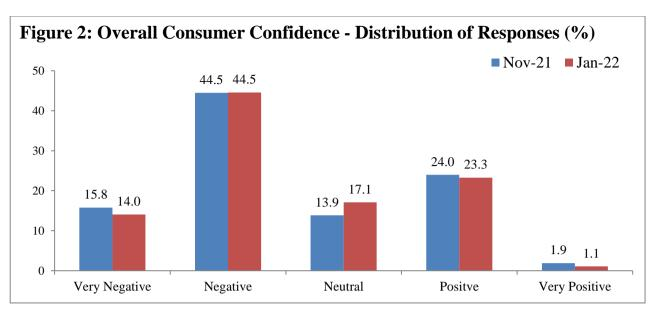
DI = 50 indicates that Positive views and Negative views are equal;

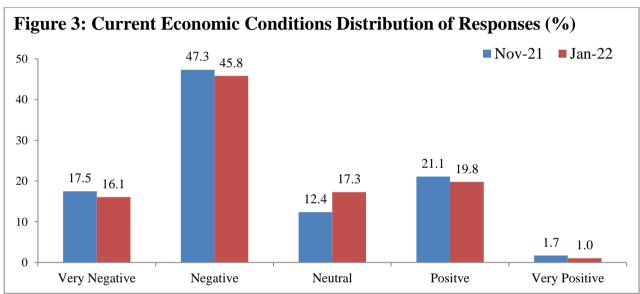
DI < 50 indicates that Positive views are less than the Negative views.

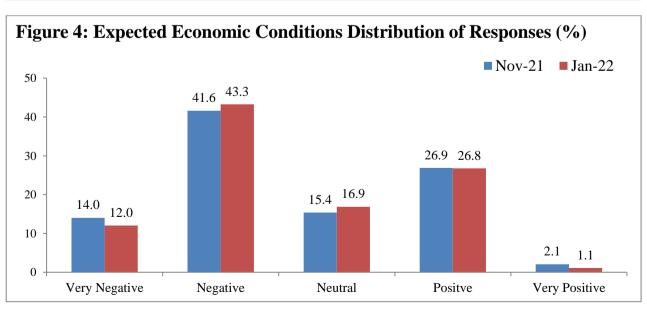
Table 1: Consumer Indices - Diffusion

Month	Jan-21	Mar-21	May-21	Jul-21	Sep-21	Nov-21	Jan-22	% change (Jan-22)
CEC	38.5	37.7	38.0	40.5	38.3	35.6	36.0	1.2
CCI	43.0	41.1	40.7	44.1	41.6	38.0	38.2	0.7
EEC	47.6	44.6	43.3	47.8	44.8	40.3	40.4	0.2

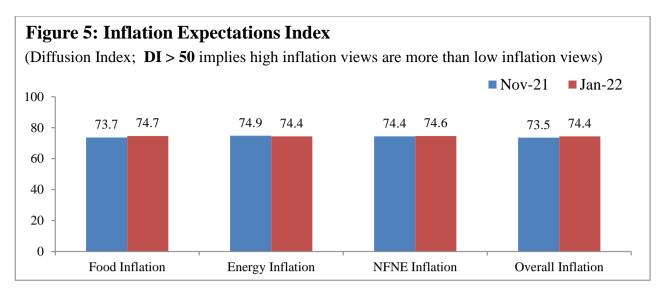
¹See Annexure for the methodology of the index computation







Consumer Confidence Survey January 2022 (61st Wave)



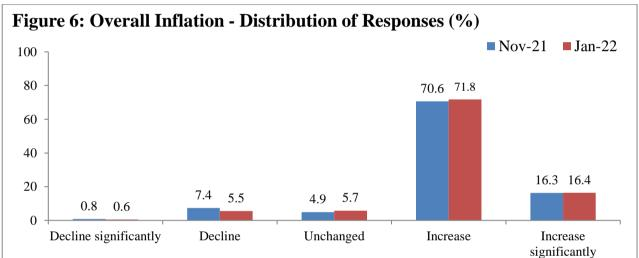


Table 2: Inflation Expectations by Group

Diffusion Index	Jan-21	Mar-21	May-21	Jul-21	Sep-21	Nov-21	Jan-22	% change (Jan-22)
Overall	69.5	71.5	71.9	70.7	74.0	73.5	74.4	1.2
Food Inflation	67.5	69.9	69.4	69.2	72.5	73.7	74.7	1.3
Energy Inflation	68.9	72.6	71.1	69.7	72.6	74.9	74.4	-0.7
NFNE Inflation	69.3	72.1	70.8	69.2	72.3	74.4	74.6	0.3

Table 3: Other Highlights

Diffusion Index	Sep-21	Nov-21	Jan-22	% change (Jan-22)
Unemployment in next six months	68.4	70.0	71.0	1.4
Interest rate in next six months	64.1	67.6	69.8	3.3
Income a year later	53.1	51.7	55.4	7.3
Suitability of time in the next six months to purchase durable items	34.4	31.1	30.0	-3.5
Suitability of time in the next six months to purchase a vehicle	33.6	30.3	28.8	-5.0
Suitability of current time for purchasing a house	30.8	32.2	28.2	-12.3
Outlook for better financial conditions of households in next six months	53.8	48.2	48.7	1.0

For detail data of the survey visit SBP website: https://www.sbp.org.pk/research/CCS-d.asp

Consumer Confidence Survey January 2022 (61st Wave)

Annexure: Computation of Diffusion Index

The perceptions of consumers about the economy are presented through four composite indices:

- Current Economic Conditions (CEC) index, which is the average of diffusion indices of the following three questions:
 - a) آپ اور آپ کے گھر والوں کے مالی حالات پچھلے چھ ماہ کے مقابلے میں آج کیسے ہیں؟

 How do you assess present financial position of your family compared to the last six months?
 - b) ملک کے عام معاشی حالات پچھلے چھ ماہ کے مقابلے میں آج کیسے ہیں؟ How do you assess present general economic condition of the country compared to the last six months?
 - c) فرنیچر، فریج, ٹیلیویژن وغیرہ خریدنے کے لئے پچھلے چھ ماہ کے مقابلے میں یہ وقت کیساہے؟

 In your opinion, compared to the last 6 months, how do you see the current time for buying durable goods such as furniture, refrigerator, television etc.?
- (ii) **Expected Economic Conditions (EEC)** index; which is the average of diffusion indices of the following three questions:
 - a) آپ کے خیال میں آج سے چھ ماہ بعد آپ اور آپ کے گھر والوں کے مالی حالات کیسے ہوں گئے؟ How do you expect your financial position to change over the next six months from now?
 - b) آج کے مقابلے میں اگلے چھ ماہ کے دوران ملک کے عام معاشی حالات کیسے رہیں گے؟

 How do you expect general economic conditions in the country to develop over the next six months from now?
 - c) آج کے مقابلے میں اگلے چھ ماہ کے دور ان بیروزگاری What do you think unemployment over the next six months from now?
- (iii) Consumer Confidence Index (CCI); which is the average of CEC and EEC, as above.
- (iv) Inflation Expectations Index (IEI); which is the diffusion index of the following question about prices: آج کے مقابلے میں اگلے چھ ماہ کے دور ان عام استعمال کی چیزوں کی قیمتیں

 How do you expect that prices in general will develop over the next six months from now?

Rotating Panel:

The sample of the survey consists of a rotating panel with 33 % of respondents are those households which were surveyed six months earlier, while the remaining 67 % are the fresh. The stratification scheme of the survey is implemented in rotating panel too.

Index Calculation**

SBP reports results of households, businesses and other perception surveys in the form of Diffusion Index (DI). The Diffusion Index shows the general tendency of respondents about a certain aspect of a particular survey. The questionnaire for this survey offers five types of options to the respondents for each question.

- (i) PP= Increase/improve significantly;
- (ii) P = Increase/improve;
- (iii) E = Unchanged/neutral;
- (iv) N = decline /deteriorate; and
- (v) NN = decline/deteriorate significantly.

On the basis of these five options, the Diffusion Index is computed in the following two steps:

Step 1: Net Response (NR) is computed as below:

 $NR = (1.00*PP) + (0.50 \times P) + (-0.50 \times N) + (-1.00*NN).$

Step 2: Diffusion Index (DI) is computed as follows:

DI = (100 + NR) / 2

Where DI ranges from 0 to 100; interpretation of which is as follows:

DI > 50 indicates that Positive views are more than Negative views;

DI = 50 indicates that Positive views and Negative views are equal;

DI < 50 indicates that Positive views are less than the Negative views.

NOTE: "Don't Know" responses have been excluded in compilation and analysis of this report.

^{**}For references see:

¹⁾ OECD (2003); Business Tendency Surveys A Handbook; Statistics Directorate, OECD; https://www.oecd.org/std/leading-indicators/31837055.pdf

²⁾ European Commission (2014); The joint harmonised EU programme of business and consumer surveys: User Guide; March; http://ec.europa.eu/economy_finance/publications/.